

Voter Instructional Guide

DS-200 Ballot Scanner Voting Machine





Karen S. Krauss

Sumter County Supervisor of Elections 900 N Main Street, Bushnell, FL 33513 (352) 569-1540 / (352) 569-1541 fax www.sumterelections.org


DS-200 BALLOT SCANNER



Effective July 1, 2008: All voting shall be by marksense ballot (F.S. 101.56075).


Florida voters will now be issued a paper ballot and use a pen to color in their ovals when selecting their choice of candidates and/or issue(s).

Once the voter has completed their ballot, they will insert the completed ballot into the DS-200 Ballot Scanner.



Whether you decide to vote early at any one of our four sites or go to your polling place on election day, the process will be the same.

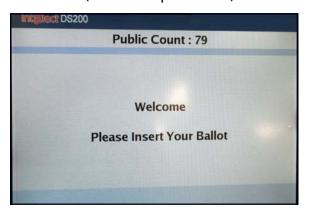
- 1. Once you have gone through the initial process of showing your identification to the Inspector and you have been given your ballot:
- You will use one of our platforms to complete your ballot.



(continued)

- Once voter finishes filling in the ovals on the ballot:
 - Voter will place ballot in a secrecy sleeve.
 - Voter takes ballot to the DS-200 Scanner.
 - Screen should have a "Welcome" message.
 - Voter gently inserts ballot under black flap where arrow is on unit's guide until machine grabs it through the scanner.

(see example 1 & 2)





Example 1

(continued)



Example 2

• Once the ballot has been read by the machine, you will see the following message on the screen:

Your Ballot was Accepted.

Thank You for Voting.

(continued)

Your Selections on the Ballot

Pay close attention to each section. Some races allow the voter to choose more than one candidate.

If you choose not to vote for anyone or on any issue that is on your ballot, that is allowable.

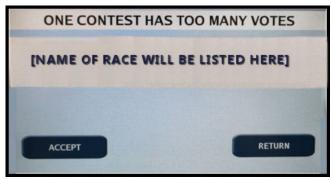
On write-ins you must complete the oval next to **Write-in** and print person's name you are voting for.



(continued)

Overvotes on the Ballot

If you choose more than what is allowed in one or more races, the machine will alert you to only one race. (see below)



At this point, you can either Accept or Return the ballot.

If you PRESS ACCEPT, the ballot will be processed and all overvoted races will not be counted since you had more than one oval filled in.

If you PRESS RETURN, the ballot will be returned and the poll worker will issue you another ballot to complete.

Note: You can not have the same one back

F.S. 101.5608: Any voter who spoils his or her ballot or makes an error may return the ballot to the election official and secure another ballot, except that in no case shall a voter be furnished more than three ballots.

(continued)

<u>Undervotes on the Ballot</u>

The DS-200 will **not** alert you if you undervote in a race except for a blank ballot.



If you submit a blank ballot, you can either press **Accept** <u>or</u> **Return.**

If you PRESS ACCEPT, the ballot will be processed as a blank ballot.

If you PRESS RETURN, the ballot will be returned to the voter for completion. After choices have been made on the ballot, the voter will insert the ballot into the DS-200.

F.S. 101.5608: Any voter who spoils his or her ballot or makes an error may return the ballot to the election official and secure another ballot, except that in no case shall a voter be furnished more than three ballots.

(continued)

After the DS-200 has accepted your ballot, a poll worker will give you a sticker that indicates you have voted.

Please Note: No voter in the state of Florida will be handed a receipt for voting.





Website: www.sumterelections.org

